Understanding the Virginia Landscape:

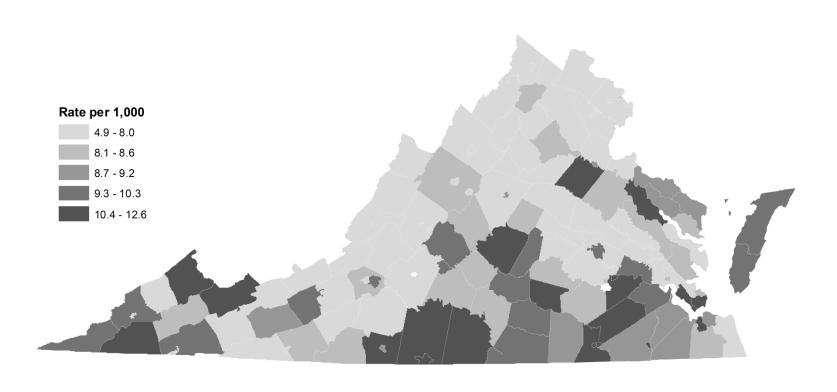
Diabetes Prevention Opportunities

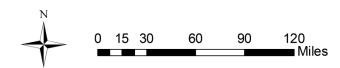
Diabetes Prevention in Virginia State Engagement Meeting September 28, 2016





2013 Age-Adjusted Diagnosed Diabetes Incidence Rates, Virginia Counties







Data Source: CDC Diabetes Interactive Atlas, Diagnosed Diabetes Incidence Data, 2013

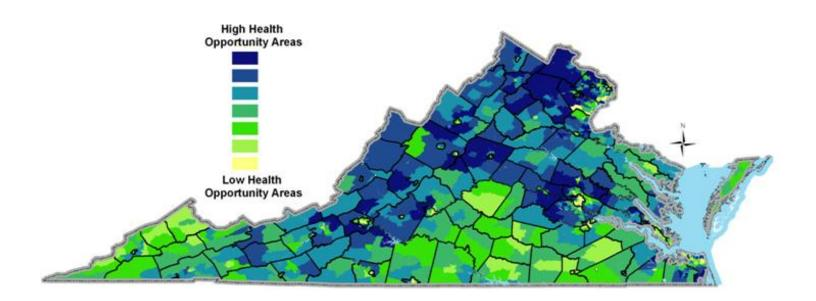
http://cdc.gov/diabetes/atlas/countydata/atlas.html Coordinate Systems: NAD1983 Virginia Lambert

Growing problems

- 2,153,733 Virginians, more than 1 out of 3 adults, have prediabetes
- 15-30% of people with prediabetes will develop type 2 diabetes within five years
- 631,194 Virginians have diabetes, that's about 1 out of every 11 people
- \$245 billion total US medical costs and lost wages for people with diagnosed diabetes



What does other data tell us?





Are we working on this?

Virginia Diabetes Plan (2008-2017)

 State Public Health Actions to Prevent and Control Diabetes, Heart Disease, Obesity and Associated Risk Factors and Promote School Health


 State and Local Public Health Actions to Prevent Obesity, Diabetes, and Heart Disease and Stroke




How are we working on this?

- Educate individuals and providers
 - Awareness and referral
- Increase access to programs
 - Worksites, Community-based
- Train individuals and leaders in the field
 - CHWs, Lifestyle coaches
- Communicate across program areas
 - Are you at risk?







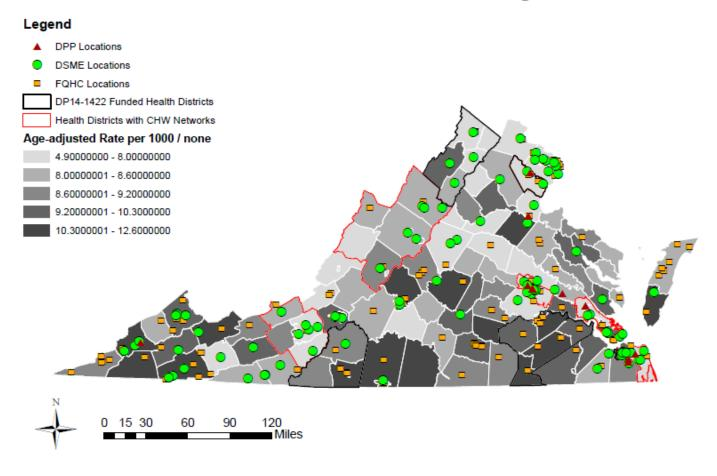



Prevent Diabetes **STAT**





Existing Supports and Age-Adjusted Diabetes Incidence Rates, Virginia Counties







What more can we do?





Questions?

Kayla Craddock, MPH

Kayla.craddock@vdh.virginia.gov

(804) 864-7871

VDHLiveWell.com



